


Solenoid operated valves pilot operated poppet type 2-way normally closed proximity sensor with overlapping Special cavity, 021-E RE 18325-05

VESP-16G-16A/00-2A-N7

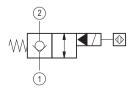
OD.15.05.21.65 - Y - Z

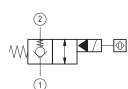




Version 04

Version 84





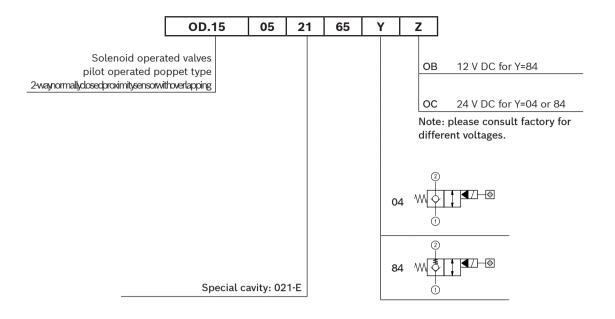
Technical data			
General			
Weight		0.9 kg (2 lbs)	
Installation orientatio	n	Optional	
Ambient temperature	range	-25 to 60 °C (-13 to 140 °F)	
Hydraulic			
Max. operating pressure		350 bar (5000 psi)	
Flow range		5 - 150 l/min (1 - 40 gpm)	
Max. internal leakage ¹⁾		20 drops/min.	
Fluid temperature range		-20 to 80 °C (-4 to 176 °F)	
Fluids: Mineral-based viscosities of 15 to 38		ith lubricating properties at	
Installation torque		80 - 100 Nm (59 - 74 ft-lbs)	
Recommended degre contamination	e of fluid	Nominal value max. 10 µm (NAS 8) ISO 4406 19/17/14	
MTTFD		150 years see RE 18350-51	
DC		99% * according to ISO 13849-1/2	
Special cavity		021-E see 18325-75	
Lines bodies and star assemblies	ndard	Please refer to section "Hydaulic integrated circuit" or consult factory	
Seal kit	code material no.	RG21E201052010 R934003566	
Other technical data		See data sheet 18350-50	
Electrical			
Type of voltage		DC voltage	
Coil type		S7 see 18325-90	
Supply voltage		See data sheet 18325-90	
Nominal voltage		± 10%	
Power consumption		30 W	
Duty cycle coil		100 % see 18325-90	
Type of protection		See data sheet 18325-90	
¹⁾ (cSt 46)			

Please consider that a proper fuction of the valve is guaranteed only if the position of the monitor is not modified; each cartridge is provided of a torque confirmation mark, intended as antitampering device.

Sensor is protected against short circuit polarity inversion.

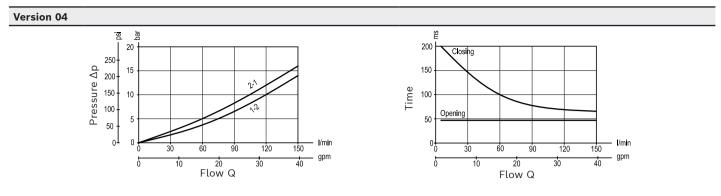
* For more details contact factory

Ordering code

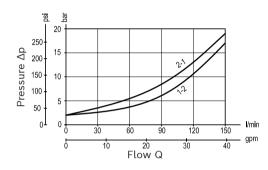


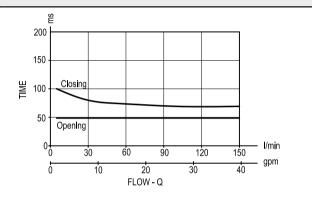
	Material number	Туре	Material number
DD1505216504OC	R934004627		
OD1505216584OC	R934004628		

Characteristic curves



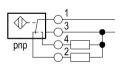


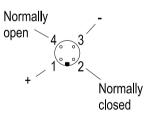




Sensor data:

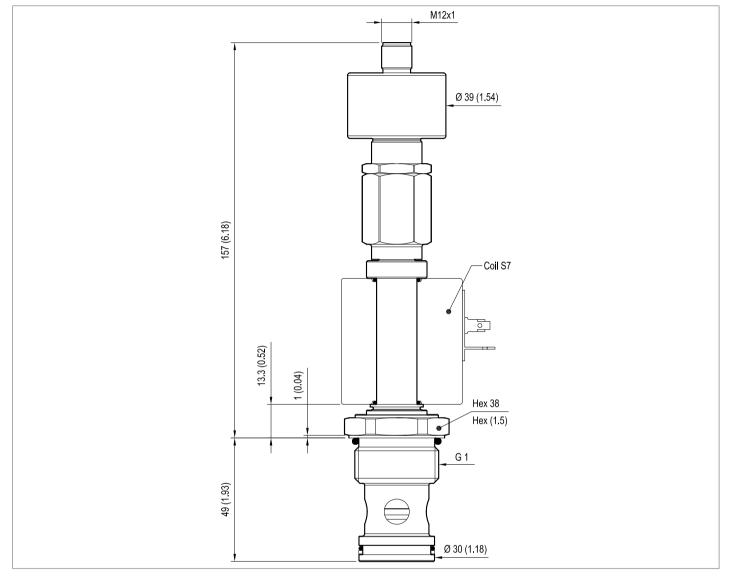
	12 V DC	24 V DC
Supply voltage	10.5 to 16	20 to 32
Output load	≤ 400 mA	≤ 400 mA





Dimensions

 Version 04-84: Solenoid operated valve, poppet 2-way normally closed proximity sensor



Bosch Rexroth Oil Control S.p.A.

Via Leonardo da Vinci 5 P.O. Box no. 5 41015 Nonantola - Modena, Italy Tel. +39 059 887 611 Fax +39 059 547 848 compact-hydraulics-cv@boschrexroth.com www.boschrexroth.com/compacthydraulics © This document, as well as the data, specifications and other information set forth in it, are the exclusive property of Bosch Rexroth Oil Control S.p.a.. It may not be reproduced or given to third parties without its consent. The data specified above only serve to describe the product. No statements concerning a certain condition or suitability for a certain application can be derived from our information. The information given does not release the user from the obligation of own judgment and verification. It must be remembered that our products are subject to a natural process of wear and aging. Subject to change.