

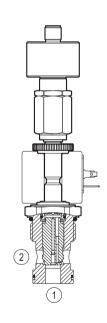
Solenoid operated valves pilot operated poppet type 2-way normally open proximity sensor Special cavity, 021-E

VEI-8A-2A-12-NA-S-M-NSS

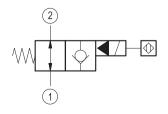
OD.15.06.21.1D.S2 - Z

**RE 18325-10**Edition: 01.2016
Replaces: 10.2013





#### ▼ Version 06



## **Technical data**

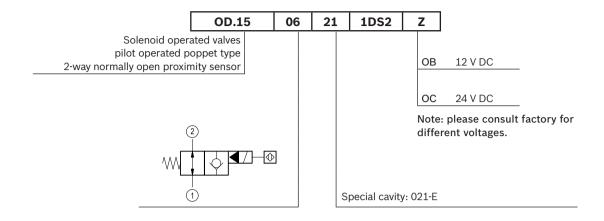
General				
Weight		0.85 kg (1.9 lbs)		
Installation orientation		Optional		
Ambient temperature range		-25 to 60 °C (-13 to 140 °F)		
Hydraulic				
Max. operating pressure		350 bar (5000 psi)		
Flow range		3.5 - 150 l/min (1 - 40 gpm)		
Max. internal leakage		15 drops/min.		
Fluid temperature range		-20 to 80 °C (-4 to 176 °F)		
Fluids: Mineral-based or synthetics with lubricating properties at viscosities of 15 to 380 mm <sup>2</sup> /s (cSt)				
Installation torque		80 - 85 Nm (59 - 63 ft-lbs)		
Recommended degree of fluid contamination		Nominal value max. 10 μm (NAS 8) ISO 4406 19/17/14		
MTTFd		150 years see RE 18350-51		
Special cavity		021-E see 18325-75		
Lines bodies and standa	ard assemblies	Please refer to section "Hydaulic integrated circuit" or consult factory		
Seal kit – version 06	code material no.	RG21E201052010 R934003566		
Other technical data		See data sheet 18350-50		
Electrical				
Type of voltage		DC voltage		
Coil type		S8-356 see 18325-90		
Supply voltage		See data sheet 18325-90		
Nominal voltage		± 10%		
Power consumption		20 W		
Duty cycle coil		100 % see 18325-90		
Type of protection		See data sheet 18325-90		
Please consider that a proper fuction of the valve is guaranteed only				

Please consider that a proper fuction of the valve is guaranteed only if the position of the monitor is not modified; each cartridge is provided of a torque confirmation mark, intended as anti-tampering device.

Sensor is protected against short circuit polarity inversion.

# Ordering code

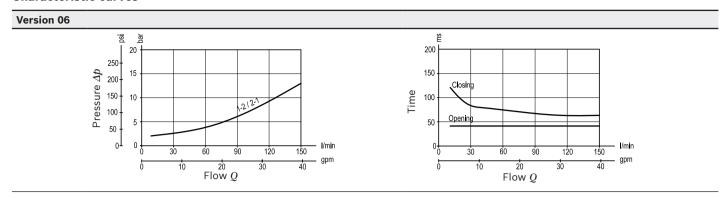
2



Туре	Material number
OD1506211DS2OB	R934001228
OD1506211DS2OC	R934001208

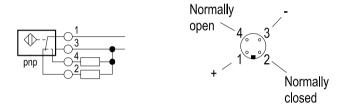
Туре	Material number

## **Characteristic curves**



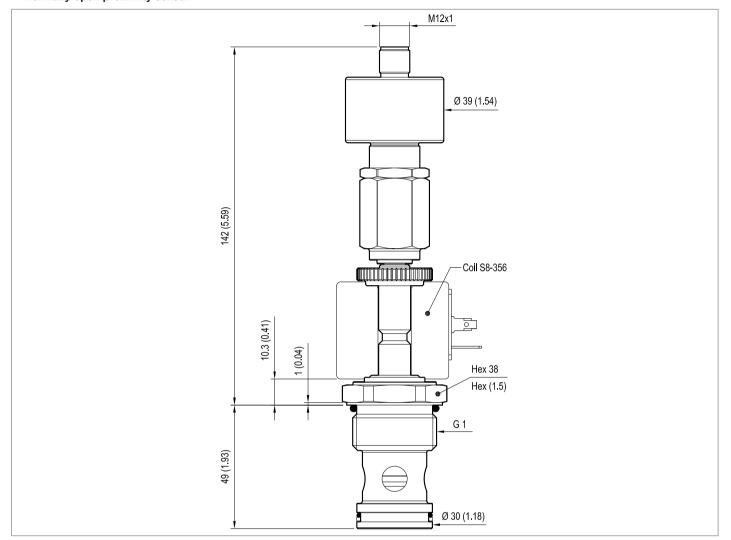
## Sensor data:

	12 V DC	24 V DC
Supply voltage	10.5 to 16	20 to 32
Output load	≤ 400 mA	≤ 400 mA



#### **Dimensions**

## ▼ Version 06: Solenoid operated valve, poppet 2-way normally open proximity sensor



# Bosch Rexroth Oil Control S.p.A.

Via Leonardo da Vinci 5 P.O. Box no. 5 41015 Nonantola – Modena, Italy Tel. +39 059 887 611 Fax +39 059 547 848 compact-hydraulics-cv@boschrexroth.com www.boschrexroth.com/compacthydraulics ® This document, as well as the data, specifications and other information set forth in it, are the exclusive property of Bosch Rexroth Oil Control S.p.a.. It may not be reproduced or given to third parties without its consent. The data specified above only serve to describe the product. No statements concerning a certain condition or suitability for a certain application can be derived from our information. The information given does not release the user from the obligation of own judgment and verification. It must be remembered that our products are subject to a natural process of wear and aging. Subject to change.